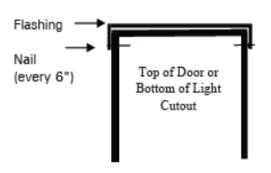
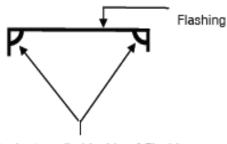
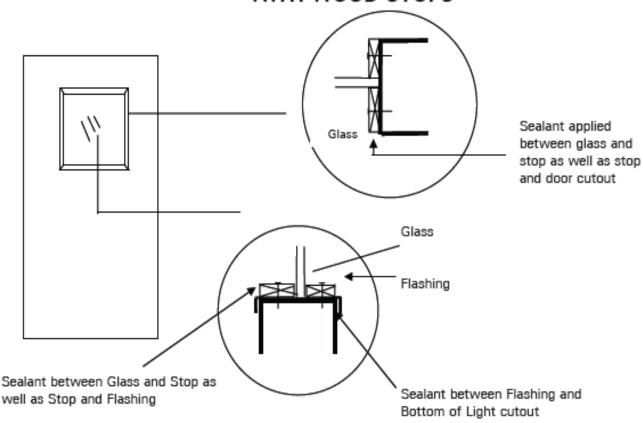
PROPER INSTALLATION OF FLASHING AT THE TOP OF THE DOOR





Sealant applied inside of Flashing prior to installation of door along both sides and across each end

PROPER INSTALLATION OF EXTERIOR VISION KIT WITH WOOD STOPS



OSHKOSH

Door Company
FOR MORE INFORMATION
Call 920-233-6161
www.oshkoshdoor.com

Flashing Installation For Exterior Doors

DETAIL DRAWING SHEET

DD912

DATE: 4/2013

SHEET OF